## GLASS**SQUASH**COURTS.COM

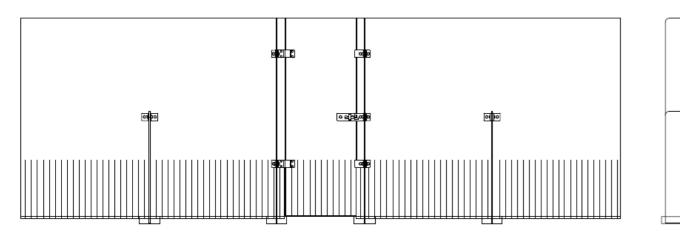
# Digital Brochure standard squash walls 2022








GSG HM TYPE 95.2



# 2 panel backwall with glass fins

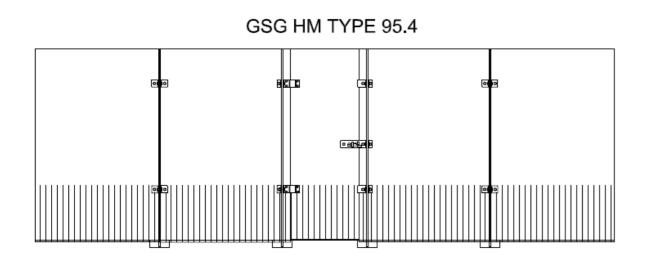
- Type 95.2 glass backwall complete with aluminium hardware in RAL 9006.
- Dimensions: 6400 x 2130 mm.
- All the materials are approved by the World Squash Federation and certified.
- Fully tempered (FT) floatglass, Linea Azzurra, 12 mm. thick.
- Vertical alarm stripes up to the height of 607 mm. from finished floor, for the safety of players and public.








	Components for 95-2 Court				
Corner 80x80	<b>4</b> x		Castellated nuts	39x	
Corner 50x80	5x		Flat-head M8x25	26x	
Flat 80x80	<b>2</b> x		Wrisiet	26x	
Attack angle 100x80	2x		Wire end M8x40	7x	
Hinge	2x		Nylon bus 18x71/2	21x	
Lock	1x		Spring washer M8	39x	
AgaInst CabInet	1x		Bolt M12x50	12x	
°°°	4x		O Nut M12	12x	
Special profile	8x		O Washer M12	24x	
U profile 30x30x30x3	2x L=2130mm 3x L=2153mm		Bolt M10x30	16x	
U profile 25x25x25x2	1x L=770mm		Nut M10	16x	
			T Rd, head Stanly steel M5x35	16x	
			Nylon bus 6.2x10x15	16x	GSG b.v.



# 4 panel backwall with glass fins

- Type 95.4 glass backwall complete with aluminium hardware in RAL 9006.
- Dimensions: 6400 x 2130 mm.
- All the materials are approved by the World Squash Federation and certified.
- Fully tempered (FT) floatglass, Linea Azzurra, 12 mm. thick.
- Vertical alarm stripes up to the height of 607 mm. from finished floor, for the safety of players and public.

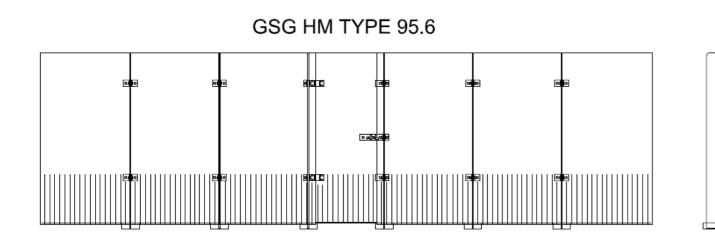






	Con	nponents	for
Corner 80x80	8x		c
Corner 50x80	5x		F
Flat 80x80	2x		
Attack angle 100x80	2x		~~~~~~~~~~~~~~~~~~~~~~~~~~~~~~~~~~~~~~~
Hinge	2x		N
C C C C C C C C C C C C C C C C C C C	1x		s
Against Cabinet	1x		
Cover	4x		
Special profile	8x		
U profile 30x30x30x3	2x L=2130mm 3x L=2153mm		
U profile 25x25x25x2	1x L=770mm		
			Rd. hea
			Nylo

95-4 Court					
Castellated nuts	47x				
Flat-head M8x25	30x				
Wrisiet	30x				
Wire end M8x40	9x				
Nylon bus 18x71/2	23x				
Spring washer M8	47x				
Bolt M12x50	1 <b>2</b> x				
O Nut M12	12x				
O Washer M12	24x				
Bolt M10x30	16x				
O Nut M10	16x				
ad Stanly steel M5x35	16x				
lon bus 6.2x10x15	16x	GSG b.v.			



# 6 panel backwall with glass fins

- Type 95.6 glass backwall complete with aluminium hardware in RAL 9006.
- Dimensions: 7620 x 2130 mm. For double play
- All the materials are approved by the World Squash Federation and certified.
- Fully tempered (FT) floatglass, Linea Azzurra, 12 mm. thick.
- Vertical alarm stripes up to the height of 607 mm. from finished floor, for the safety of players and public.

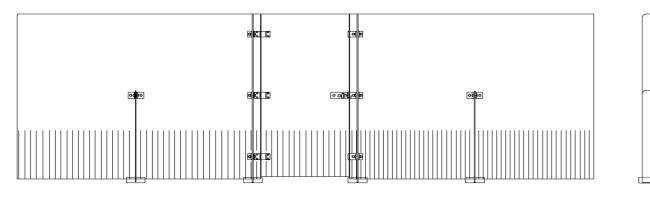






	<b>Components for 95-6 Court</b>				
Corner 80x80	16x		Castellated nuts	63x	
Corner 50x80	5x		Flat-head M8x25	38x	
Flat 80x80	2x		 Wrisiet	38x	
Attack angle 100x80	2x		Wire end M8x40	13x	
Hinge	2x		Nylon bus 18x71/2	27x	
C C	1x		Spring washer M8	63x	
AgaInst CabInet	1x		Bolt M12x50	18x	
°°°	6x		O Nut M12	18x	
Special profile	12x		O Washer M12	36x	
U profile 30x30x30x3	2x L=2130mm 3x L=2153mm		Bolt M10x30	24x	
U profile 25x25x25x2	1x L=770mm		Nut M10	24x	
			Rd. head Stanly steel M5x35	24x	
			Nylon bus 6.2x10x15	24x	GSG b.v.


### GSG HM TYPE 95-2 Handicap Access



# 2 panel backwall with glass fins and Handicap access

- Type 95.2 HA glass backwall complete with aluminium hardware in RAL 9006.
- Dimensions: 6400 x 2130 mm.
- All the materials are approved by the World Squash Federation and certified.
- Fully tempered (FT) floatglass, Linea Azzurra, 12 mm. thick.
- Vertical alarm stripes up to the height of 607 mm. from finished floor, for the safety of players and public.

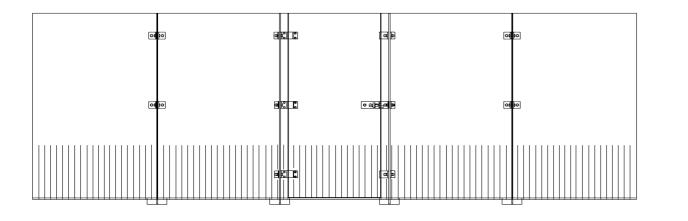






Com	ponents fo	or 95-2 Court Ha	ndicap Ac	cess
Corner 80x80	<b>4</b> x	Castellated nuts	46x	
Corner 50x80	6x	Flat-head M8x25	31x	
Flat 80x80	Зх	Wrislet	31x	
Attack angle 100x80	2x	Wire end M8x40	8x	
Hinge	Зx	Nylon bus 18x71/2	22x	
• Color	1x	Spring washer M8	46x	
Against Cabinet	1x	Bolt M12x50	12x	
Cover	<b>4</b> x	Nut M12	12x	
Special profile	8x	O Washer M12	24x	
J profile 30x30x30x3	2x L=2130mm 3x L=2153mm	Bolt M10x30	16x	
J profile 25x25x25x2	1x L=1000mm	Nut M10	16x	
		Rd. head Stanly steel M5x35	16x	
		Nylon bus 6.2x10x15	16x	GSG b.v.


### GSG HM TYPE 95.4 Handicap Access



# 4 panel backwall with glass fins and Handicap access

- Type 95.4 HA glass backwall complete with aluminium hardware in RAL 9006.
- Dimensions: 6400 x 2130 mm.
- All the materials are approved by the World Squash Federation and certified.
- Fully tempered (FT) floatglass, Linea Azzurra, 12 mm. thick.
- Vertical alarm stripes up to the height of 607 mm. from finished floor, for the safety of players and public.

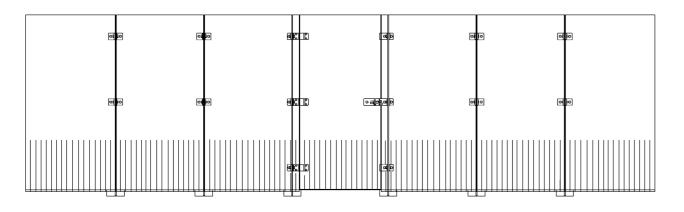







Com	ponent	s for 95-4	Court Ha	ndicap /	Access
Corner 80x80	8x		Castellated nuts	53x	
Corner 50x80	6x		Flat-head M8x25	36x	
Flat 80x80	Зх		Wrislet	36x	
Attack angle 100x80	2x		Wire end M8x40	10x	
Hinge	Зх		Nylon bus 18x71/2	24x	
C Colta	1x		Spring washer M8	54x	
AgaInst CabInet	1x		Bolt M12x50	12x	
Cover	4x		Nut M12	12x	
Special profile	8x		O Washer M12	24x	
U profile 30x30x30x3	2x L=2130mm 3x L=2153mm		Bolt M10x30	16x	
U profile 25x25x25x2	1x L=1000mm		Nut M10	16x	
			Rd. head Stanly steel M5x35	16x	
			Nylon bus 6.2x10x15	16x	GSG b.v.

### GSG HM TYPE 95.6 Handicap Access



# 6 panel backwall with glass fins and Handicap access

- Type 95.6 HA glass backwall complete with aluminium hardware in RAL 9006.
- Dimensions: 7620 x 2130 mm. For double play.
- All the materials are approved by the World Squash Federation and certified.
- Fully tempered (FT) floatglass, Linea Azzurra, 12 mm. thick.
- Vertical alarm stripes up to the height of 607 mm. from finished floor, for the safety of players and public.

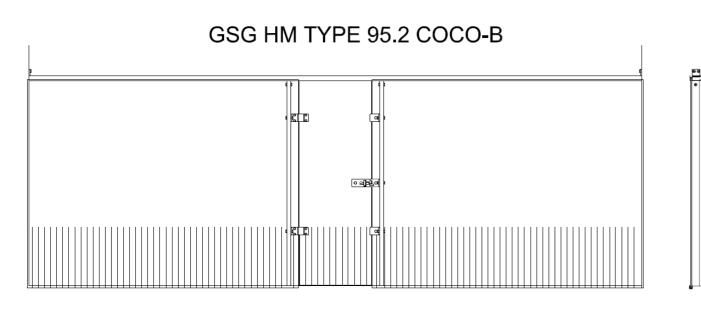






Com	ponente	s for	95-6	Co
Drner 80x80	16x			c
 prner 50x80	6x			F
0 at 80x80	Зх			
k angle 100x80	2x			v
Hinge	Зх			N
Lock	1x			
alnst Cabinet	1x			
° ° Cover	6x			
pecial profile	12x			
file 30x30x30x3	2x L=2130mm 3x L=2153mm			
file 25x25x25x2	1x L=1000mm			
				Rd. hea
				Nyle
	orner 50x80	Image: source	J 16x   J 6x   J 6x   J 3x   J 2x   J 3x   J 2x   J 3x   J 1x   J 1x   J 6x   J 1x   J 6x   J 1x   J 1x   J 1x   J 1x   J 2x L=2130mm   J 3x L=2153mm	xmrer 80x80 6x   J 6x   J 3x   J 2x   AB0x80 3x   J 2x   AB0x80 3x   J 5x   J 5x   J 1x   J 6x   Cover 12x   J 2x L=2130mm 3x L=2153mm   J 1x L=1000mm


ourt Handicap Access				
	00			
Castellated nuts	60x			
Flat-head M8x25	41x			
	41x			
Wrislet				
	13x			
Wire end M8x40				
	32x			
Nylon bus 18x71/2				
٢	63x			
Spring washer M8				
	18x			
Bolt M12x50				
$\bigcirc$	1.0%			
Nut M12	18x			
$\bigcirc$				
Washer M12	36x			
Ŧ				
Bolt M10x30	24x			
$\bigcirc$				
9	24x			
Nut M10				
Ť	24x			
ead Stanly steel M5x35				
	24x	GSG b.v.		
lon bus 6.2x10x15		Hardware Trading Company		



# 2 panel backwall with aluminium stabilization.

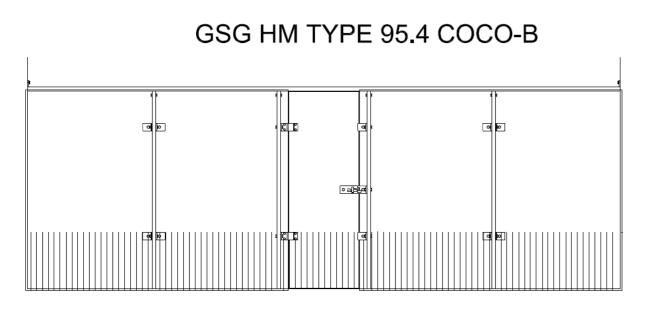
- Type 95.2 Coco glass backwall complete with aluminium hardware in RAL 9006.
- Dimensions: 6400 x 2130 mm.
- All the materials are approved by the World Squash Federation and certified.
- Fully tempered (FT) floatglass, Linea Azzurra, 12 mm. thick.
- Vertical alarm stripes up to the height of 607 mm. from finished floor, for the safety of players and public.








	2x		30x	
Attack angle 100x80		Castellated nuts		
Corner 60x60	2x	Flat-head M8x25	12x	
Hinge	2x	Flat-head M8x30	4x	
Color	1x	Wrislet	17x	
AgaInst CabInet	1x	Spring washer M8	30x	
U profile 30x30x30x3	2x L=2133mm 3x L=2153mm	Wire end M8x40	2x	
U profile 25x25x25x2	1x L=770mm	Wire end M8x55	5x	
Floor mounting	2x	Assembly block for verticale tube	2x	
Wall mount	2x	Flat-head M6x50	4x	
Horlzontal tube	1x L=6400mm or 1x L=6800mm	Bolt M8x25	4x	
Vertical tube	2x L=2160mm	() Washer M8	4x	
				GSG b.v.



# 4 panel backwall with aluminium stabilization.

- Type 95.4 Coco glass backwall complete with aluminium hardware in RAL 9006.
- Dimensions: 6400 x 2130 mm.
- All the materials are approved by the World Squash Federation and certified.
- Fully tempered (FT) floatglass, Linea Azzurra, 12 mm. thick.
- Vertical alarm stripes up to the height of 607 mm. from finished floor, for the safety of players and public.



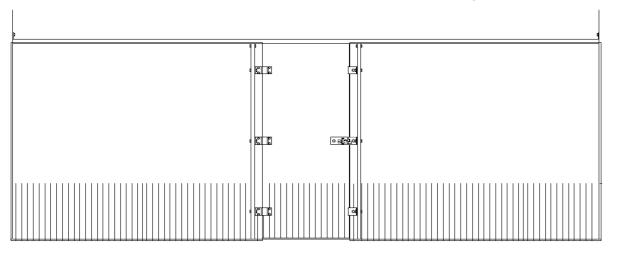




	Compo	onents for	Co
Corner 80x80	8x		c
Attack angle 100x80	2x		F
Corner 60x60	2x		F
Hinge	2x		
C C C C C C C C C C C C C C C C C C C	1x		5
AgaInst CabInet	1x		v
U profile 30x30x30x3	2x L=2133mm 3x L=2153mm		v
U profile 25x25x25x2	1x L=770mm		v
Floor mounting	4x		As
Wall mount	2x		F
Horizontal tube	1x L=6400mm or 1x L=6800mm		
Vertical tube	4x L=2160mm		

oco 95-4 Court				
50x				
20x				
4x				
25x				
50x				
4x				
5x				
4x				
4x				
8x				
4x				
4x				
	GSG b.v.			
	50x 20x 4x 25x 50x 4x 5x 4x 4x 4x 4x			


GSG HM TYPE 95.2 COCO-B Handicap Access



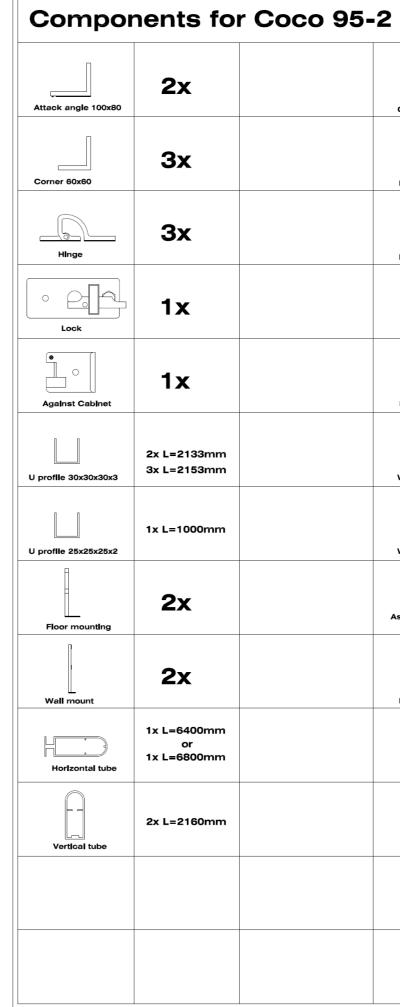
# 2 panel backwall with aluminium stabilization and Handicap access

- Type 95.2 Coco HA glass backwall complete with aluminium hardware in RAL 9006.
- Dimensions: 6400 x 2130 mm.
- All the materials are approved by the World Squash Federation and certified.
- Fully tempered (FT) floatglass, Linea Azzurra, 12 mm. thick.
- Vertical alarm stripes up to the height of 607 mm. from finished floor, for the safety of players and public.



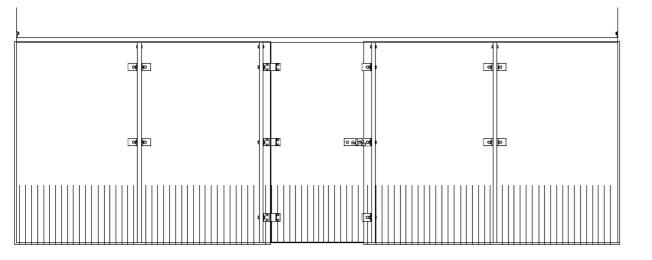






Court Handicap Access				
Castellated nuts	36x			
Flat-head M8x25	14x			
Flat-head M8x30	6x			
Wrisiet	21x			
Spring washer M8	36x			
Wire end M8x40	2x			
Wire end M8x55	6x			
ssembly block for verticale tube	2x			
Flat-head M6x50	<b>4</b> x			
Bolt M8x25	<b>4</b> x			
O Washer M8	<b>4</b> x			
		GSG b.v.		


## GSG HM TYPE 95.4 COCO-B Handicap Access



# 4 panel backwall with aluminium stabilization and Handicap access

- Type 95.4 Coco HA glass backwall complete with aluminium hardware in RAL 9006.
- Dimensions: 6400 x 2130 mm.
- All the materials are approved by the World Squash Federation and certified.
- Fully tempered (FT) floatglass, Linea Azzurra, 12 mm. thick.
- Vertical alarm stripes up to the height of 607 mm. from finished floor, for the safety of players and public.



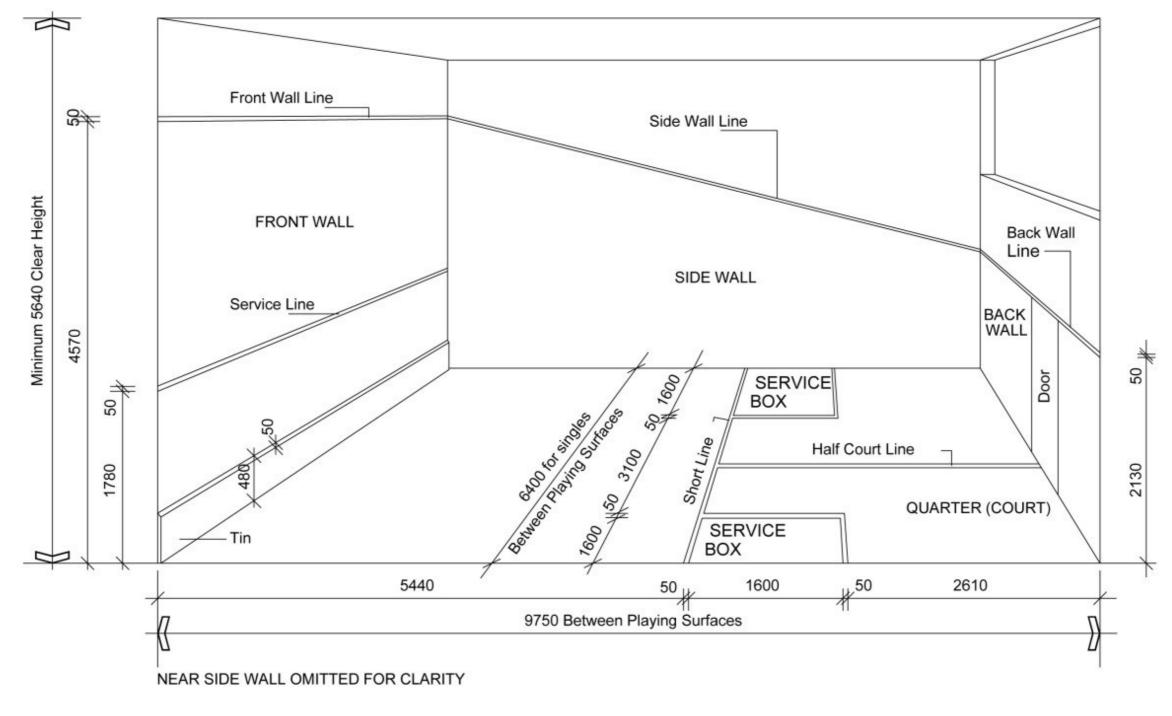




## Components for Coco 95-4 **8**x Corner 80x80 С **2**x Attack angle 100x80 **2**x Corner 60x60 **2**x Hinge **1**x Lock 0 **1**x Against Cabine 2x L=2133mm 3x L=2153mm U profile 30x30x30x3 1x L=770mm U profile 25x25x25x2 v **4**x Floor m **2**x Wall mour 1x L=6400mm or 1x L=6800mm Horizontal tub 4x L=2160mm Vertical tub

Court Handicap Access		
Castellated nuts	60x	
Flat-head M8x25	22x	
Flat-head M8x30	4x	
Wrisiet	27x	
Spring washer M8	56x	
Vire end M8x40	4x	
Vire end M8x55	6x	
Vire end M8x65	4x	
sembly block for verticale tube	4x	
Flat-head M6x50	8x	
Bolt M8x25	4x	
O Washer M8	4x	
		GSG b.v.

## GENERAL CONFIGURATION OF THE INTERNATIONAL SINGLES COURT



DIAGONALS FOR SINGLES 11665

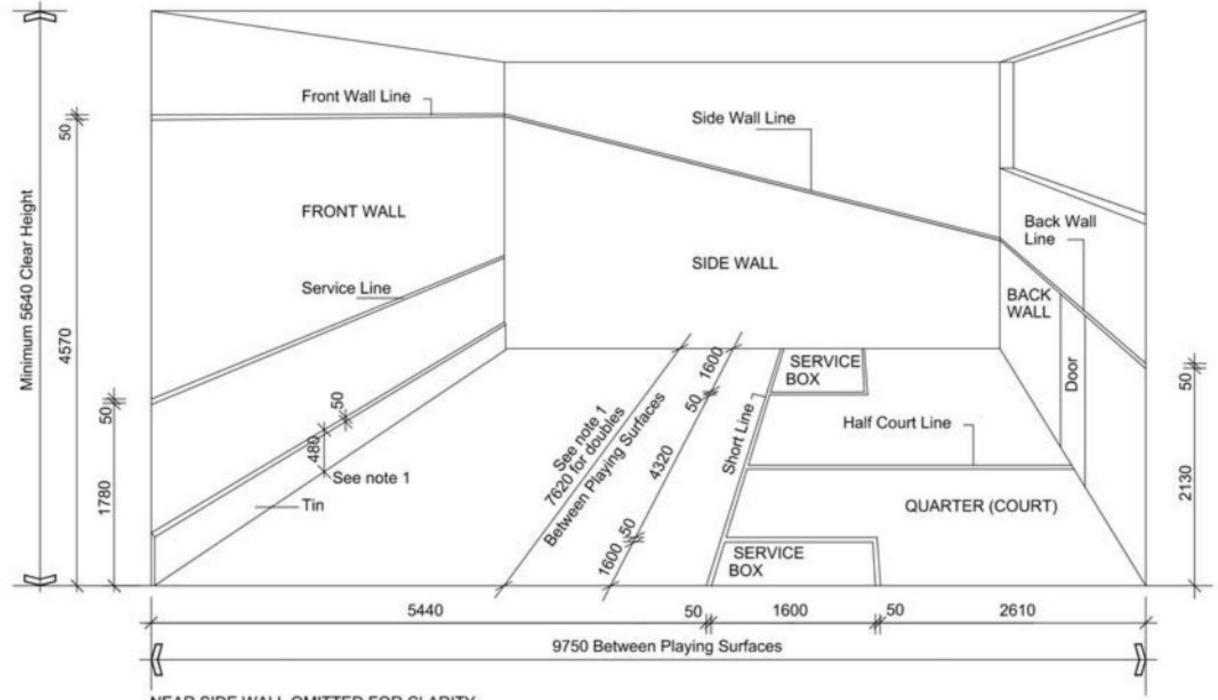
**Dimensions of Singles Squash Court** 

Also applicable for Racketball

Diagram 1 December 2012



## GENERAL CONFIGURATION OF THE INTERNATIONAL DOUBLES COURT



NEAR SIDE WALL OMITTED FOR CLARITY

## **Dimensions of Doubles Squash Court**

### NOTE 1


International Competition Width. For WSF recognised World and Regional events and Commonwealth Games, the width of the court between playing surfaces may be expanded from 7620mm to 8420mm and from July 2012 the height above the floor to the top of the tin shall be 330mm.

Diagram 2 September 2014

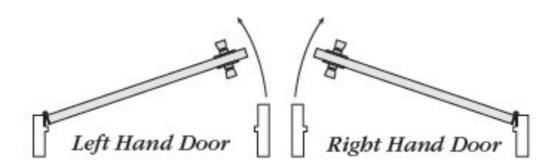


Our specialty: 2, 3 and 4-sided glass courts with "one way view", double dot printing on the glass side – and forewalls





Also we can provide lefthand and righthand doors



Standard is right hand door



https://youtu.be/0B8aFwa01P4



# Wall Cladding



It's possible to cover the plastered or untreated walls of the squashcourts, with a cladding of glass panels.

The panels are made of tempered (safe / strong) colored, patterned glass and provided with a soundproof and protective insulation material.

These panels are being attached to the walls by means of countersunk holes and bolts, so that the direction of the ball will not be influenced by the fastening of the panels.

The panels are available in many colours.








GSG offers a unique solution for single doors in **wooden frames** with flat laces.


Special hinges and special strike box.

The set comes with a lock and 2 doorstoppers.

The complete set with glass is called 95.1.

Aluminiume hardware in RAL 9006







## Maintenance, repair of hardware, replacement of glass doors and glass panels.




Example of "old" squashdoor



Replacement floor spring



Replacement Lock



Replacement of bottom pivot



Replacement of upside pivot

# Plaster and wooden floors



Several partners of GSG are also capable of providing materials for plastering the walls and complete wooden squashfloors with WSF certification.

If you want to get in touch with these partners, please contact us, so we can send you the contact information.

However, GSG can not be held responsible for their achievements









### SGS Certificate of Conformity for commodities and products to be

### exported to the Kingdom of Saudi Arabia

Certificate No: NL/2012/03/118152

28-MAR-2012 Date of issuance: Date of assessment: 28-MAR-2012

1 of 1

We (SGS Gulf Limited ROHQ) testify that we are accredited by United Kingdom Accreditation Service (certificate No 7481 dated 12/01/2012), and certify that the description of the goods stated below were subjected to laboratory testing and they are in compliance with the approved Technical Regulations and/or standards in the Kingdom of Saudi Arabia as noted below.

Name of manufacturer: 51 JGGGSGSGSGSGSGSGSGSGSGSGSGSGSGSGSGSGSGS	
Glasspecialisme Gooiland b.v-asasasasasasasasasasasasasasasasasasas	
16 Panovenweg cossessessessessessessessessessessessesse	المَوْتَوَا المَوْتَاتِ وَمَوْتَاتَ وَمَوْتَاتَ مَوْتَاتَ مَوْتَاتَ مَوْتَاتَ مَوْتَاتَ مَوْتَاتَ مَوْتَاتَ مَ مَوْتَوَنَّهِ مَوْتَاتَ مَوْتَاتَ مَوْتَاتَ مَوْتَاتَ مَوْتَاتَ مَوْتَاتَ مَعْتَنَ مَعْتَنَا مَعْتَنَا مَعْتَات مَوْتَوَنَّهُ مِنْ مَوْتَاتَ مَوْتَاتَ مَوْتَاتَ مَوْتَاتَ مَوْتَاتَ مَوْتَاتَ مَوْتَاتَ مَوْتَاتَ مَاتَ مَوْتَ
Vame of exporter: scscsscscscscscscscscscscscscscscscscs	SSSSSSSSSSSSSSSSSSSSSSSSSSSSSSSSSSSSSS
Glasspecialisme Gooiland b.v. ososososososososososososososososososos	S.B.E Saeed A. Bahmdah Contracting Co Ltd.
	Address:
16 Panovenweg sectors assesses assesses assesses assesses as a sector of the sector of	Gulf Commercial Center, 2nd Floor, Office 132
Construction of the second sec	King Fahad Road, Olaya, Riyadh P.O. Box: 15798, Riyadh 11454
505650565556666666656565656565656565656	11454 - RIYADH - Saudi Arabia
Port of shipment: cscscscs siscscs as as a second s	Port of Arrival:
Tiel - Netherlands	RIYADH VIA DAMMAM PORT - Saudi Arabia
Means of shipment: sososo	Invoice No: 130011.015
SEA *05505050565505656555555555555555555555	Date: 23-FEB-2012
tem Name & Description	Packaging Quantity Item No. Technical regulation and/or Standard No. Re
Back Walls type HM 95.4 Clear tempered Linea Azzurra	Rcscscscsc 4 Units 1 SASO 1916:2001
2mm. Hinge (spare) parts for squash courts in several	SGSGSGSGSGSGS SGSGSGSGSGSGS SGSGSGSGSGS
timensions. Edge profile, endplate with level in several	Superior Sup
limensions as (spare) parts for squash courts	in the second se
Authorized person name: Jan Brobbel	Date : 28.03.2012
uthorized Signature:	Official Stamp: SGS Nederland B.V.

\*Certificate is valid Only for its contents This CoC is issued in application of the standards and procedures set by the Ministry of Commerce and Industry (MOCI) of the Kingdom of Saudi Arabia and is subject to the applicable SGS General Conditions of Services available at http://www.sgs.com/en/Terms-and-Conditions.aspx This CoC does not evidence shipment nor releases Seller (Exporter) and Buyer (Importer) from their respective obligations in relation to the delivery, quality and quantity of the consignment referred to herein, nor does it guarantee performance of the contract of sale which applies to the consignment. Stipulations to the contrary are not binding on SGS

on SGS WARNING: The General Directorate of Laboratories of the Ministry of Commerce and Industry of the Kingdom of Saudi Arabia may reject the consignment covered by this CoC if found non-conform ning upon verification at the port of entry.

ed by the Company under its General Conditions of Service printed overleaf. Attention is drawn to the limitation o liability,216465231011and jurisdiction issues defined therein.

Any holder of this document is advised that information contained hereon reflects the Company's findings at the time of its intervention of and within the limits of Client's instructions, if any. The Company's sole responsibility is to its Client and this document does not exonerate parties to a transaction from exercising all their rights and obligations under the transaction documents. Any unauthorized alteration, forgery or falsification of the content or appearance of this document is unlawful and offenders may be prosecuted to the fullest extent of the law.



### Contact us:



Address: Post box: TEL: FAX: BANK: Rabobank Tiel: Chamber of Commerce Tiel: BIC-code: **IBAN** nummer: Bankcode: VAT number:

Worldwide delivery of glass squashwalls with aluminium hardware.

Maintenance and repair.

Glass and hardware produced in Belgium and the Netherlands.

www.glasssquashcourts.com

Certificate of Conformaty for Saudi Arabia.

Panovenweg 16, 4004 JE Tiel The Netherlands 6112, 4000 HC Tiel The Netherlands +31.344.619746 +31.344.627010 36.29.81.590 32060104 RABONL2U NL 61 RABO 0362981590 3212 8041.62.827.B.01











